





5 GENERATIONS OF INTEGRITY & INNOVATION

Since 1923, The Nitterhouse family has expanded upon its expertise and continued to innovate the industry. Today, Nitterhouse manufactures numerous high-quality concrete products including block, paving stones, retaining walls, site amenities, veneer stone and more.

Matt Diller, 5th Generation Nitterhouse Family Member has always had an eye for perfection and detail. Matt hand selects all natural stones for the master molds, trimming and chiseling as necessary to capture every detail. He insists all colors are hand painted to ensure the most realistic manufactured stone in the industry.

Pictured: From left to right: Barry Diller, Karen Diller (4th generation), William K. Nitterhouse (3rd generation), Laura Martin (5th generation), Matthew Diller (5th generation)







Harvest

Anchor Grey





Frederick

Toasted Wheat





Maple

Clifden





Afton

Sedon

SCENIC LEDGESTONE


Our Scenic Ledgestone style creates a striking aesthetic that can be either dry stacked or mortared in joints depending on the style and look your desire for your project. The individual pieces offer realistic textures and shapes found in natural stone. Scenic Ledgestone comes multiple ranges of earthen tones. Corners available.

DIMENSIONS:

THICKNESS:

Heights from 11/2" to 5" Lengths from 3" to 17" 11/2" - 3"





EDGE WEATHERED

Sedona

A weather-worn textured ledgestone that captures the natural stone feel especially in dry stack applications. Edge Weathered stone is crafted in a various natural color palettes. Corners available.

DIMENSIONS:

Heights from 2" to 4" Lengths from 6" to 18"


1" - 1.5"

THICKNESS:

HARVEST

1923 SERIES















RUSTIC FIELDSTONE


Let nature be your designer with the irregular shapes of each stone found in our Rustic Fieldstone style. This style is offered in a variety of stunning color combinations that will make a statement in any location. Corners available.

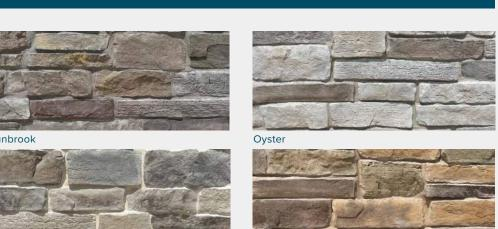
DIMENSIONS:

Heights from 3" to 10" Lengths from 3" to 19"

THICKNESS:

3/4" - 13/4"















Hickory



SUMMIT LEDGE

Uniquely textured rectangular pieces varying in height create one of our most natural stone feels. Drystack Summit Ledge for an enhanced natural effect. Summit Ledge stone comes in many natural colors. Corners available.

DIMENSIONS:

Heights from 3" to 10" Lengths from 6" to 18"

THICKNESS:

.75" - 1.5"

CUSTOM COLOR-FREDERICK BLEND

1923 SERIES



Anchor Grey



Harvest



Muirfield



Chil



Summerbridge



Toasted Wheat

RIDGESTONE

An eye-catching new style, Ridgestone captures the natural shapes and patterns found in various other stone styles like a ledgestones and fieldstones and beautifully combines them. Large sized stones create a striking balance between other smaller sized stones offering a very natural realistic feel. Ridgestone is created in a variety of distinctive colors. Corners available.

DIMENSIONS:

THICKNESS:

Heights from 1-1/2" to 10" Lengths from 3" to 19" 3/4" - 3"























Luna

Ballast



Gulfstream

CHISELED LIMESTONE


Bring your project to life with our Chiseled Limestone. This stone style looks just like hand chiseled stone offering a more uniform look with cohesive rectangular shapes. Chiseled Limestone comes in various natural color ways. Corners available.

DIMENSIONS:

THICKNESS:

Heights from 11/2" to 91/2" Lengths from 4" to 21 1/2"

11/4" - 13/4"







Bastia

Bordeaux





Monaco

Frederick Blend



Provence


FRENCH COUNTRY LIMESTONE

Each stone is meticulously sculpted to replicate the look and feel of natural limestone. The rough, textured face of French Country Limestone provides a bold, classic look that replicates the natural beauty of limestone. This handsome manufactured stone is offered in various complementary shapes and colors. Corners available.

DIMENSIONS:

THICKNESS:

Heights from 4" to 7" Lengths from 4" to 12" 1" - 1 1/2"















Dublin



White Gold



Frederick Blend



Scottsdale









Shelbourne



Westport



Winchester

STACKSTONE

Create a contemporary look with our Stackstone, a rough faced rectangular stone with a true dry stacked application. Stackstone's versatility makes an excellent option for both commercial and residential projects and is offered in multiple color options. Corners available.

DIMENSIONS:

THICKNESS:

Heights from 2" to 7" Lengths from 3" to 16" 3/4" - 1 1/2"





Aberdeen



Dundee



ilmarnock



Yorkshire



Moneta


FOREST LEDGESTONE

The unique, sandy texture of Forest Ledgestone provides charm and distinction to any project in both interior and exterior applications. With a variety of shapes and sizes, Forest Ledge Stone's sandy face gives it a soft, yet primitive look. Corners available..

DIMENSIONS:

THICKNESS:

Heights from 3" to 7" Lengths from 3" to 18" 3/4" - 1 1/4"











Newcastle










Tottenham









Fallbrook

Yorkshire


CUTSTONE

Create a stately appearance to any project with our Cutstone. This conventional manufactured stone has a chisel-cut textured face, providing a traditional, formal look to your home or commercial application. Cutstone is offered in many earthen color ways. Corners available.

DIMENSIONS:

THICKNESS:

Heights from 4" to 8" Lengths from 5" to 13" 3/4" - 1 1/4"





Palermo



Milan



Simmons



Sligo



Torino



Minera


LEDGESTONE

For old-world appeal, Ledgestone is produced in a narrow, irregular shape. The dry-stacked application and long narrow shapes of Ledgestone give your project a provincial air. Each color option provides a range of beautiful complementary natural colors. Corners Available.

DIMENSIONS:

THICKNESS:

Heights from 1" to 4" Lengths from 5" to 15" 1 1/4" - 1 3/4"





Barcelona



Clifden



Darlingtor



Levante



Wiltshire

FIELDSTONE


Add European flair to your home or commercial project with our stunning manufactured Fieldstone. The random sizes and shapes of this European-inspired stone gives a rustic, old-world look to any project. Fieldstone comes in various natural color ranges to suit all tastes. Corners available.

DIMENSIONS:

Heights from 4" to 10" Lengths from 4" to 15"

THICKNESS:


3/4" - 1 1/4"





Charleston







Penhook



Athens

STACKPANEL

For an easy-to-install panel application look no farther than our Stackpanel veneer stone. The simple panel design allows for projects to be completed quickly and without the mess of mortaring joints. The various rectangular shapes create an attractive finish that is suitable for both interior and exterior applications. Stackpanel comes in both light and dark color options. Corners available.

DIMENSIONS:


Height 4" all panels Lengths 8", 12", 20"

THICKNESS

3/4" - 1 1/2"

Captiva







Caledona

Smoke



Napa

OLDE BRICK

Rustic handmade characteristics with softened edges, our Olde Brick is a veneer brick installed just like our other veneer stone styles. Corners available.


DIMENSIONS:

Heights from 2-1/4" Lengths from 8"

THICKNESS:

1"





BARNWOOD


BARNWOOD

This concrete veneer stone is made to look exactly like weathered wood from a barn. Complete with extremely realistic wood grain texture with natural knots and nail holes.

DIMENSIONS:

THICKNESS:

Heights 3", 6", 9" Lengths 12", 18", 24", 36" 1" - 9 sq ft per box, 150sqft per Jumbo box



VENEER LOGS

VENEER LOG

Highly durable and termite proof, they last decades longer than actual wood. With their deep rich, chestnut-brown color and wood texture they look and feel like the real thing.

DIMENSIONS:

59" L x 9" H x 2" T

VENEER STONE ACCESSORIES

Nitterhouse produces a complete line of veneer accessories in two natural color options that will complement any project's aesthetic.

18" SILL	18"x 2.5"x 2.5"	10lbs	Interior and exterior applications
KEYSTONE	4"x 7"x 2"	5lbs	Interior and exterior applications
LARGE OUTLET BOX	7.5"x 11.5"x 1.75"	5lbs	Interior and exterior applications
LARGE ROUND LIGHT BOX	11"x 8"x 1 1/2" dia 4.25"	5lbs	Interior and exterior applications
MANTEL BRACKET	7.5"x 10"x 2.25"	8lbs	Less weight than natural stone
SHUTTER BLOCK	2.5"x 14"x 2.5"	7lbs	Interior and exterior applications
SMALL OUTLET BOX	7"x 5"x 1.25"	3lbs	Interior and exterior applications
SOLDIER	5"x 7"x 2"	5lbs	For use around openings
CHATHAM WALLCAP	12"x 24"x 2 1/2" 12"x 48"x 2 1/2"	62lbs 124lbs	Available with or without finished edges
CHATHAM POST CAP	26"x 26"x 2 1/2" 30"x 30"x 2 1/2" 24"x 24"x 2 12" 28"x 28"x 2 1/2"	146lbs 195lbs	Flat with chiseled edges
PEAKED CAPS	26"x 26"x 2 1/2" 30"x 30"x 2 1/2"	130lbs 144lbs	Peaked
HEARTHSTONE	20"x 20"x 1 3/4"	57lbs	Flat with finished edges
MANTEL	12"x 60"x 2" 12"x 72"x 2"	120lbs 147lbs	

PACKAGING FOR ALL STONE:

16 boxes per pallet, 12 sq ft of flats per box, 7 lineal ft of corners per box 1923 Series - 10 sq ft per box

Also available - 150 sq ft crate, 100LF corners *

COLORS:

Buff, Charcoal, Tan

- Caps are available in Oak Blend

DISCLAIMER:

Various colored mortar joints are used in this catalog for aesthetic purposes. Please confirm color of mortar joint prior to install.







Buff

18" SILL



KEYSTONE



LARGE OUTLET BOX/ LARGE ROUND LIGHT BOX



MANTEL BRACKET



SHUTTER BLOCK



SMALL OUTLET BOX



SOLDIER



CHATHAM WALLCAP



CHATHAM POST CAP



PEAKED CAPS

HEARTHSTONE



MANTEL

